STANISCI Wood Range Hoods and Accessories DESIGN For Wood Range Hoods and Accessories

For Your Discriminating Customers



Stanisci Design™ is pleased to present it's line of high quality wood range hoods and arched valances. Our hoods can be purchased with UL listed stainless steel liners or value liners for a truly turn-key ventilation solution. Just apply your finish and install.

Stanisci Design provides:

- •Full 2020 catalog which allows for size modifications
- •Special discount program for high volume users
- •Removable panel options on most hoods
- •High quality at attractive prices
- Short lead times with on time delivery
- •Firm cost, no material or labor cost surprises
- •Pre-engineered hood designs, matching valances and ventilation packages
- •Full line of in stock ventilation solutions
- •C.A.R.B. Compliance
- •Ready-to-Finish sanded to 180 grit

Stanisci Design sells to the trade only



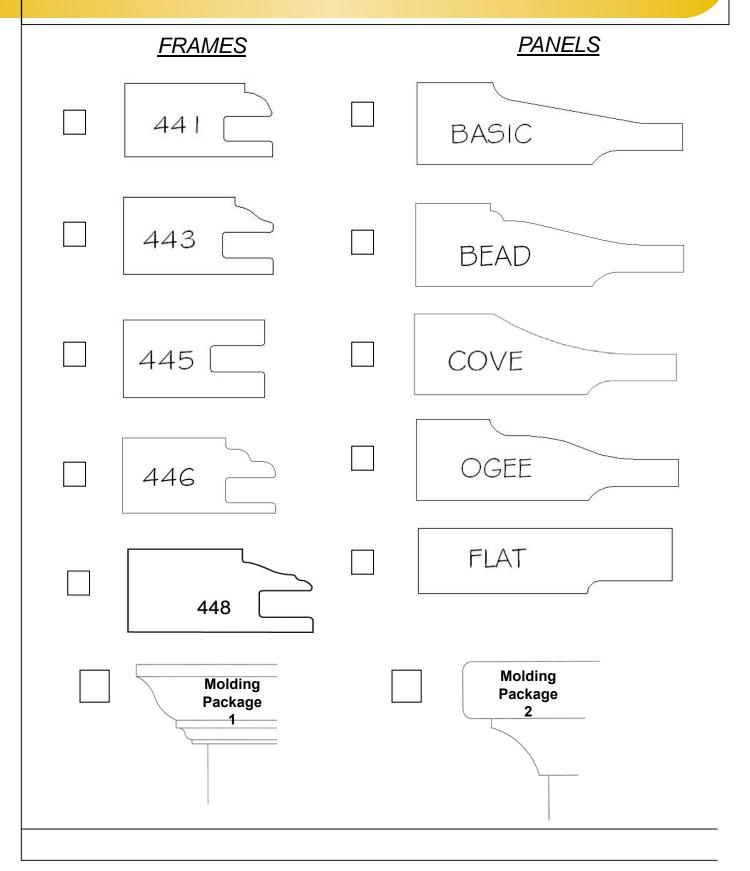
STANISCI Materials and Construction DESIGN

Stanisci Design uses only the finest materials. Range hoods often become the focal point of the kitchen. Great care is taken to center the grain for a uniform and professional appearance. All solid wood components are hand selected for color. All Stanisci Design Products are C.A.R.B compliant. Hoods are sanded to 180 grit.



H2RA Shown with Sorrento Hood Supports and Traditional Corbels

Frame, Panel & Molding



Optional Moldings

Two molding packages available

Shown here are the two molding packages available.

These moldings are supplied on the G, T, I, E, J, S, A, W and H, H2 Series



Molding Package 1
Classic



Molding Package 2
Simple

These moldings are supplied on the B, D, L, N, O, R, U, X Series



Molding Package 1
Classic



Molding Package 2
Simple

Bill To:	Compa
ANISCI	DESIGN

Quote Only

STANISCI	Bill To:			
DESIGN	Company NameStreet			Contact
	City_		State	Zip
	Phone		Fax	
	#Od	Job Name		
	Credit (MC, VS, AMEX,	/IEX, Dis)	Ш	Exp Date Sec
	Name:			
	Street			
	City, State, Zip			
	Phone		Fax	
	**See wholesale price guide for payment options.	guide for payment opt	ions.	Molding Packages (Does not inclue upper crown)
Hood, Valance, Sp	Species Width	Height	Series B, D, L, N, O, R, U	Series B, D, L, N, O, R, U
1				
2			-	
i	1 [Series G, T, I, J, S, A, H, H2, W	V Series G, T, I, J, S, A, H, H2, W
Hood Support Flat, Par	Panel, Hybrid Bottom Plat	Bottom Plate Door Front		
SNOILdo				
pice Racks (W & O Series)-		Liners	Blower units	
enanton Arch (M-Series upper panels)		Pro Mesh	LM 600 CFM internal SM 600 CFM premium int	600 CFM external
pplied MId - Removable (T,G,I,J)		Pro balle	SM 1200 CFM internal	1500 CFM external
Valance Options Vindow Valance Top Option, Yes Vindow Valance Pilaster		SM600-(axial (available to c	SM600-(axial motor) w/ wiring that will convert CFM from 600 to 300 (available to customers needing 300 CFM or less to meet building code requirer. Value Liner 390 CFM	M600-(axial motor) w/ wiring that will convert CFM from 600 to 300 (available to customers needing 300 CFM or less to meet building code requirements) Value Liner 390 CFM
Vindow Valance Slab Side	_			
rame	443	445		446
	NE AP			
- 1		7000		



This page left intentionally blank

Range Hood Index

Sloped / Chimney Hoods **Mantel Hoods** G-Series wall mount range hood Page 9 A-Series wall mount Page 29 for 96" tall ceilings range hood M-Series wall Page 31 mount range hood Page 17 I-Series Island/Ceiling mount range hood Q-Series wall mount Page 35 range hood J-Series wall mount Page 19 range hood R-Series wall mount Page 37 range hood T-Series wall mount range hood for 108" Page 13 or taller ceilings S-Series wall Page 39 mount range hood **Curved Hoods** X-Series (hybrid) wall **B-Series** curved Page 41 Page 23 mount range hood. wall mount range hood D-Series wall mount Page 25 range hood E-Series curved Page 27 wall mount range hood

Range Hood Index

Mantel Hood with Legs - Not to counter



H2-Series wall mount range hood.

Page 43

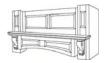


H-Series wall mount range hood

Page 45



L-Series wall mount Page 47 range hood



Page 49 N-Series wall mount range hood



U-Series wall mount Page 51 range hood.

Mantel Hoods with legs to counter



W-Series wall mount Page 55 range hood



O-Series wall mount Page 57 range hood

Sorrentos – can be added to hoods



Sorrento Hood Supports

Page 59

Custom Hoods



Customs - Hoods of your design

Page 63

Value Line Hoods - No Modifications



Vchim - value wall mount

Separate sheet



VMtl - mounts to cabinets (not wall mount

Separate sheet

Ventilation



Professional Mesh Liners

Page 65



Professional Baffle Liner

Page 67



Value Liners

Page 71

G-Series

Wall Mount Style Range Hood



Standard Base with Base and Chimney Applied Pierced Grape Carving & Molding Package 1 36" unit shown

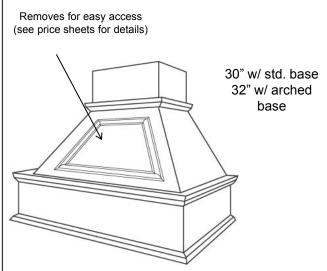
Top Crown Molding is not included*

G-Series hoods are available in standard widths to fit up to a 60" cook top (36" pictured). Custom widths, heights and depths are available. The standard hood height accommodates an 8 foot ceiling, although the chimney can be trimmed. Additional charges apply for extended chimney heights.

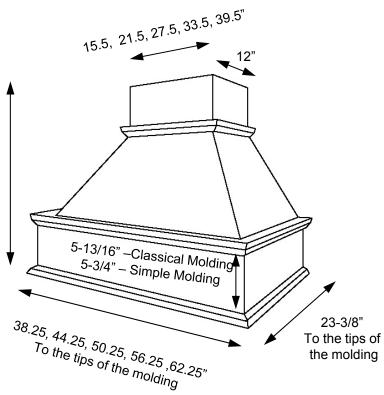
G hoods have an applied molding removable panel option. The removable panel is an elegant look and aids in installation.

Option No charge molding package 2 is now available for a simpler, cleaner look, see page 5 for details.

See ventilation section for available liner/ventilators.



Applied molding – access panel option shown on a standard base G. Order ARP option



G-Series Range Hoods

G- Standard Hood
*Access panel option is available

G 36 G 42 G 48 G 54 G 60



G- Applied Grape Base Carving *Access panel option is available

GEB 36 GEB 42 GEB 48 GEB 54 GEB 60



G- Applied Grape Base and Chimney Carving *Access panel option is available

GEBT 36 GEBT 42 GEBT 48 GEBT 54 GEBT 60



G- Raised Panel Arched Base *Access panel option is available

GRA 36 GRA 42 GRA 48 GRA 54 GRA 60



G- Decorative Arched Base *Access panel option is available

GDP1 36 GDP1 42 GDP1 48 GDP1 54 GDP1 60



G- Standard Base w/ Beaded Top

*Access panel option is available

GBT 36 GBT 42 GBT 48 GBT 54 GBT 60

G- Applied Grape Base Carving w/ Beaded Top

*Access panel option is available

GBTEB 36 GBTEB 42 GBTEB 48 GBTEB 54 GBTEB 60



G- Applied Grape Base and Chimney Carving w/ Beaded Top

*Access panel option is available

GBTEBT 36 GBTEBT 42 GBTEBT 48 GBTEBT 54 GBTEBT 60



G- Raised Panel Arched Base w/ Beaded Top

*Access panel option is available

GRABT 36 GRABT 42 GRABT 48 GRABT 54 GRABT 60



G-Series Range Hoods

G- Decorative Arched base w/ Beaded Top *Access panel option is available

GDP1BT 36 GDP1BT 42 GDP1BT 48 GDP1BT 54 GDP1BT 60



G- Standard Base w/ Removable Raised Panel Top

GRT 36 GRT 42 GRT 48 GRT 54 GRT 60



G- Applied Grape Base Carving with Removable Raised Panel Top

GRTEB 36 GRTEB 42 GRTEB 48 GRTEB 54 GRTEB 60



G- Raised Panel Arched Base w/ Removable Raised Panel Top

GRART 36 GRART 42 GRART 48 GRART 54 GRART 60





Sorrento Hood Supports are available for this hood



This page left intentionally blank

T-Series

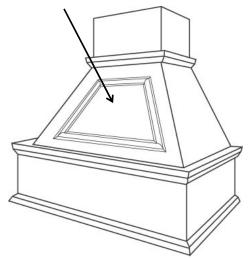
Wall Mount Style Range Hood



T-Series with optional arched base and molding package 1

Top Crown Molding is not included*

Removes for easy access (see price sheet for details)



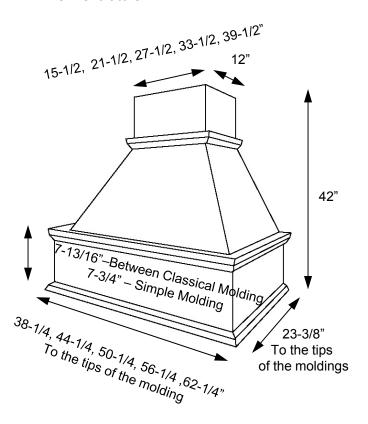
Applied Molding – Access panel option shown on a standard base T

T-Series hoods are available in standard widths to fit up to a 60" cook top (36" pictured). Custom widths, heights and depths are available. The standard hood height accommodates a 9 foot ceiling, although the chimney can be trimmed. Additional charges apply for extended chimney heights.

T Series hoods have an applied molding removable panel option. This panel is an elegant look and it aids in installation.

Option no charge molding package 2 is now available for a simpler, cleaner look, see page 5 for details.

See ventilation section for available liner/ventilators.



T- Series Range Hoods

T- Standard Hood *Access panel option is available

T 36 T 42 T 48 T 54 T 60



T- Applied Grape Base Carving *Access panel option is available

TEB 36 TEB 42 TEB 48 TEB 54 TEB 60



T- Applied Grape Base and Chimney Carving *Access panel option is available

TEBT 36 TEBT 42 TEBT 48 TEBT 54 TEBT 60



T- Raised Panel Arched Base *Access panel option is available

TRA 36 TRA 42 TRA 48 TRA 54 TRA 60



T- Decorative Arched Base *Access panel option is available

TDP1 36 TDP1 42 TDP1 48 TDP1 54 TDP1 60

T- Standard Base w/ Beaded Top

*Access panel option is available

TBT 36 TBT 42 TBT 48 TBT 54 TBT 60



T- Applied Grape Base Carving w/ Beaded Top

*Access panel option is available

TBTEB 36 TBTEB 42 TBTEB 48 TBTEB 54 TBTEB 60



T- Applied Grape Base and Chimney Carving w/ Beaded Top

*Access panel option is available

TBTEBT 36
TBTEBT 42
TBTEBT 48
TBTEBT 54
TBTEBT 60

- T- Raised Panel Arched Base w/ Beaded Top
- *Access panel option is available

TRABT 36 TRABT 42 TRABT 48 TRABT 54 TRABT 60



T- Series Range Hoods

T- Decorative Arched base w/ Beaded Top *Access panel option is available

TDP1BT 36 TDP1BT 42 TDP1BT 48 TDP1BT 54 TDP1BT 60



T- Standard Base w/ Removable Raised T- Applied Grape Base Carving Panel Top

TRT 36 TRT 42 **TRT 48 TRT 54** TRT 60



with Removable Raised Panel Top

TRTEB 36 TRTEB 42 TRTEB 48 TRTEB 54 TRTEB 60



T- Raised Panel Arched Base w/ Removable Raised Panel Top

TRART 36 TRART 42 TRART 48 TRART 54 TRART 60





Sorrento Hood Supports are available for this hood.



This page left intentionally blank

I-Series

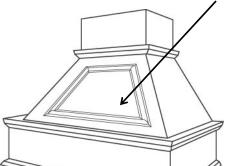
Island Range Hoods



Shown with applied grape molding top and bottom and molding package 1

Top crown molding not included

One side removes for easy access (see price sheet for details)



Applied molding on two sides – One side is removable
Order ARP option

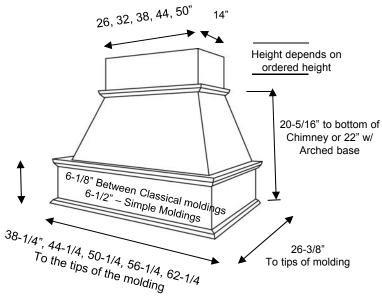
I-Series Island hoods are available in standard widths to fit up to a 60" cook top (42" pictured). Custom widths, heights and depths are available. The hoods design allows differing chimney heights to accommodate all standard ceiling heights. I Series Hoods include a concealed ceiling mounting system. I-Series should not be trimmed on site.

Island hoods should be 6" wider than the cooking surface if possible.

New Option no charge molding package 2 is now available for a simpler, cleaner look, see page 5 for details.

I-Series range hoods have an applied molding removable panel option. Applied molding is applied to two sides with one side being removable.

See ventilation section for available liner/ventilators.

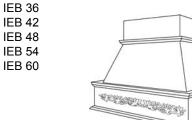


STANISCI I-Series Island Range Hoods DESIGN

I- Standard Hood *Access panel option is available



I- Applied Grape Base Carving (two sides) *Access panel option is available



- I- Applied Grape Base and Chimney Carving (two sides)
- *Access panel option is available

IEBT 36 IEBT 42 IEBT 48 IEBT 54 IEBT 60

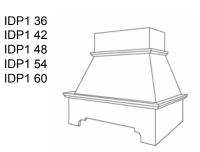


- I- Arched Base (two sides)
- *Access panel option is available

IRA 36 IRA 42 IRA 48 IRA 54 IRA 60



I- Decorative Arched Base (two sides) *Access panel option is available



I- Standard Hood w/ Beaded Top *Access panel option is available

IBT 36 IBT 42 IBT 48 IBT 54 IBT 60



- I- Applied Grape Base Carving (two sides) w/ Beaded Top
- *Access panel option is available

IBTEB 36 IBTEB 42 IBTEB 48 IBTEB 54 IBTEB 60



I- Applied Grape Base and Chimney Molding (two sides) w/ Beaded Top *Access panel option is available

IBTEBT 36 IBTEBT 42 **IBTEBT 48 IBTEBT 54 IBTEBT 60**



- I- Decorative Arched Base (two sides) w/ Beaded Top
- *Access panel option is available

IDP1BT 36 IDP1BT 42 IDP1BT 48 IDP1BT 54 IDP1BT 60

J-Series

Wall Mount Style Range Hood



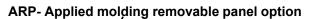
Standard base with bead board and molding package 1, 39 x 30 unit shown

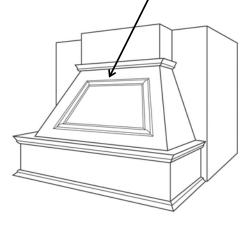
The J-Series Hood is designed to mount between cabinets. It gives the popular chimney style look while keeping the run of cabinets continuous. It is available in sizes to fit up to a 60" range. Custom widths, heights and depths are available. The hood must be 3" wider than the range.

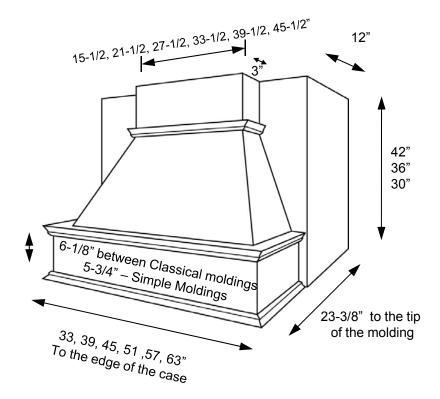
Order the liner smaller than the hood for proper fit, i.e. 39" hoods get 36" liners. See the ventilator section for more information.

New Option no charge molding package 2 is now available for a simpler, cleaner look, see page 5 for details.

The applied molding removable panel option is available on all J series range hoods.





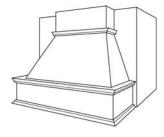


J-Series Range Hoods

Standard heights of 30, 36 and 42" (custom heights available)

- J- Standard Hood
- *Access panel option is available. order ARP

J33J 39 J 45 J 51 J 57 J 63



J- Applied Grape Base Carving *Access panel option is available, order ARP

JEB 33 JEB 39 JEB 45 JEB 51 JEB 57 JEB 63



J- Applied Base and Chimney Carving *Access panel option is available, order ARP

JEBT 33 JEBT 39 JEBT 45 JEBT 51 JEBT 57 JEBT 63



- J- Raised Panel Arched Base
- *Access panel option is available, order ARP

JRA 33 JRA 39 JRA 45 JRA 51 JRA 57 JRA 63



- J- Decorative Panel Base
- *Access panel option is available, order ARP

JDP1 33 JDP1 39 JDP1 45 JDP1 51 JDP1 57 JDP1 63



- J- Beaded Top
- *Access panel option is available, order ARP

JBT 33 JBT 39 JBT 45 **JBT 51 JBT 57 JBT 63**

- J- Applied Grape Base Carving W/Beaded Top
- *Access panel option is available, order ARP

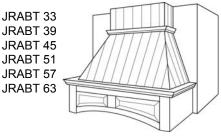
JBTEB 33 JBTEB 39 JBTEB 45 JBTEB 51 JBTEB 57 JBTEB 63



- J- Applied Grape Base and Chimney Carving w/Beaded Top
- *Access panel option is available, order ARP

JBTEBT 33 JBTEBT 39 JBTEBT 45 JBTEBT 51 JBTEBT 57 JBTEBT 63 J- Raised Arched Base w/Beaded Top *Access panel option is available,

order ARP JRABT 33 JRABT 39

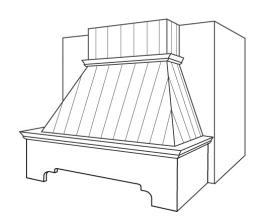


STANISCI J-Series Range Hoods DESIGN

Standard heights of 30, 36 and 42" (custom heights available)

J- Decorative Panel base w/ Beaded Top *Access panel option is available, order ARP

JDP1BT 33 JDP1BT 39 JDP1BT 45 JDP1BT 51 **JDP1BT 57 JDP1BT 63**





Sorrento Hood Supports are available for this hood.



This page left intentionally blank

B-Series

Stain Grade Curved Hoods



B-Series hood 36 x 42 depicted with DP1 base

Top crown molding not included



BDP1-Series 54 x 42 shown with molding package 1, and Sorrento Hood Supports

2016

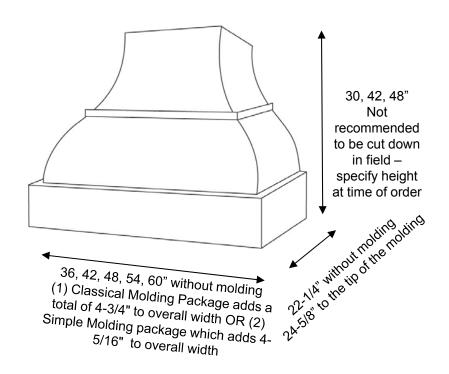
Top crown molding not included

B-Series hoods are available in standard widths to fit up to a 60" cook top (36" pictured). Custom widths, heights and depths are available. This hood has a stain grade curved top. The hood comes in three standard heights: 30, 42 and 48". This hood should not be trimmed in the field.

Option no charge molding package 2 is now available for a simpler, cleaner look, see page 5 for details.

See ventilation section for available liner/ventilators.

Delete veneer option, faced with 3/8" Lauan to receive your special plaster finish (not suitable for painting). Center molding shipped loose.




B-Series Range Hood

Standard heights of 30, 36 and 42" (custom heights available)


B- Standard Hood

B 36 B 42 B 48 B 54 B 60



B- Raised Arched Base

BRA 36 BRA 42 BRA 48 BRA 54 BRA 60



B- Decorative Panel Base 1

BDP1 36 BDP1 42 BDP1 48 BDP1 54 BDP1 60



B- Decorative Panel Base 2

BDP2 36 BDP2 42 BDP2 48 BDP2 54 BDP2 60





Sorrento Hood Supports are available for this hood.

D-Series

Stain Grade Curved Hoods



D-Series hood 36 x 42 depicted with decorative panel base and molding package 2.

Top crown molding not included



D-Series 54 x 48 shown with molding package 1, CBL-PRV7 and Corbel Plinth blocks. Top crown molding not included

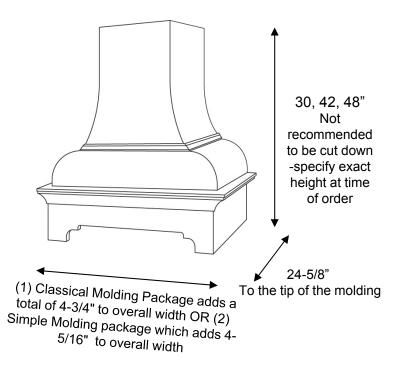
2016

D-Series hoods are available in standard widths to fit up to a 60" cook top (36" pictured). Custom widths, heights and depths are available. This hood has a stain <u>grade</u> curved top. The hood comes in three standard heights: 30, 42 and 48". The hood should not be cut down in the field.

New Option no charge molding package 2 is now available for a simpler, cleaner look, see page 5 for details.

See ventilation section for available liner/ventilators.

Delete veneer option, faced with 3/8" Lauan to receive your special plaster finish (not suitable for painting).

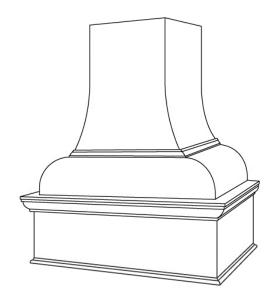


D-Series Range Hood

Standard heights of 30, 36 and 42" (custom heights available)

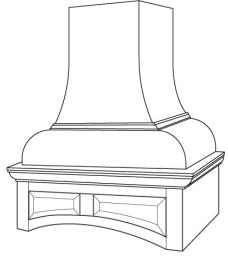
D- Standard Hood

D 36 D 42 D 48 D 54 D 60



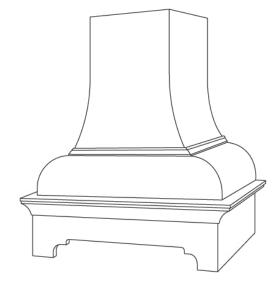
D- Raised Arched Base

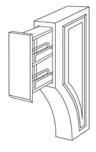
DRA 36 DRA 42 DRA 48 DRA 54 DRA 60



D- Decorative Panel Base

DDP1 36 DDP1 42 DDP1 48 DDP1 54 DDP1 60





Sorrento Hood Supports are available for this hood.

E-Series

Stain Grade Curved Hoods



E-Series hoods are available in standard widths to fit up to a 60" cook top (42" pictured). Custom widths, heights and depths are available. This hood has a stain grade curved top. The hood comes in three standard heights: 30, 42 and 48". The hood should not be cut down in the field.

Banding Option: Banding is shipped loose to be installed after finish. Decorative nails are used for attachment.

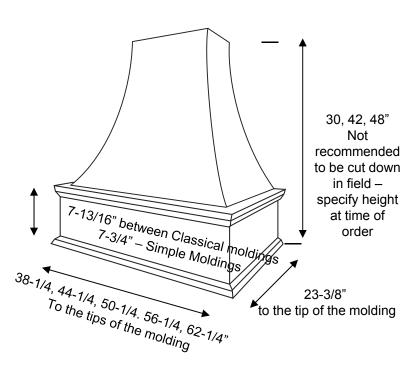
New Option no charge molding package 2 is now available for a simpler, cleaner look, see page 5 for details.

Delete veneer option, faced with bending lauan to receive your special plaster finish (not suitable for painting).

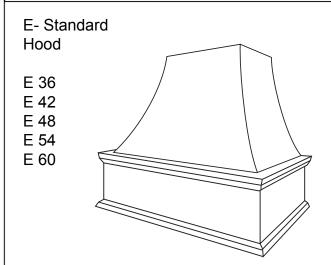
See ventilation section for available liner/ventilators.

E-Series hood with standard base 42 x 42 depicted with options Satin Pewter Banding and molding package 1.

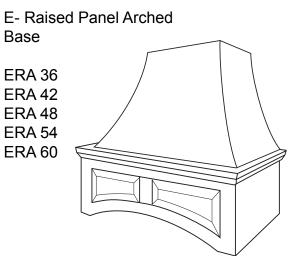
Top crown molding not included



E-Series Range Hoods



E- Applied Grape Base Carving **EEB 36 EEB 42 EEB 48 EEB 54 EEB 60**



Base

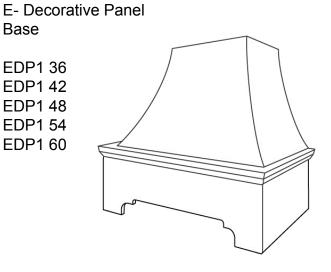
EDP136

EDP1 42

EDP148

EDP1 54

EDP160



Must Specify height, should not be cut down in the field Call for custom widths / heights



Sorrento Hood Supports are available for this hood.

A-Series

Mantel Style Range Hood



A-Series with standard base, pierced grape molding and molding package 1

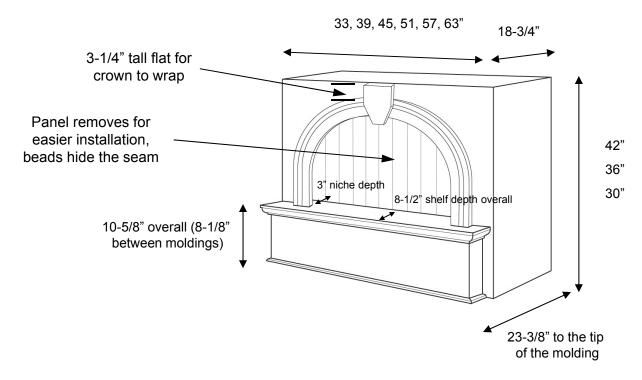
Crown molding is not included

The A-Series is available in standard sizes to fit up to a 60" cook top. Custom widths, heights and depths are available. It is constructed from solid wood and veneer core plywood. The bead board panel on the A-Series removes for easier installation. Recess in the display niche fits 3" puck lights.

Order the liner 3" smaller than the hood for proper fit, i.e. 39" hoods get 36" liners. See the ventilator section for more information.

New Option no charge molding package 2 is now available for a simpler, cleaner look. See page 5 for details.

***The A-Series is not available in a 24" height.



2016

A-Series Range Hoods

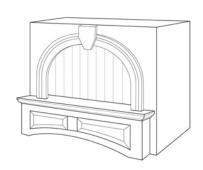
Standard heights of 30, 36 and 42" (custom heights available)

A- Standard Hood

A 33 A 39 A 45 A 51 A 57 A 63

A- Raised Panel Arched Base

ARA 33 ARA 39 ARA 45 ARA 51 ARA 57 ARA 63



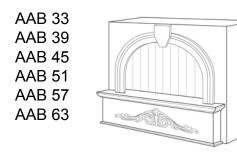
A- Decorative Panel Base

ADP1 33 ADP1 39 ADP1 45 ADP1 51 ADP1 57 ADP1 63

A- Applied Grape Base Carving

AEB 33 AEB 39 AEB 45 AEB 51 AEB 57 AEB 63

A- Acanthus Base



A- Acanthus

AABT 33 AABT 39 AABT 45 AABT 51 AABT 57 AABT 63





Sorrento Hood Supports are available for this hood.

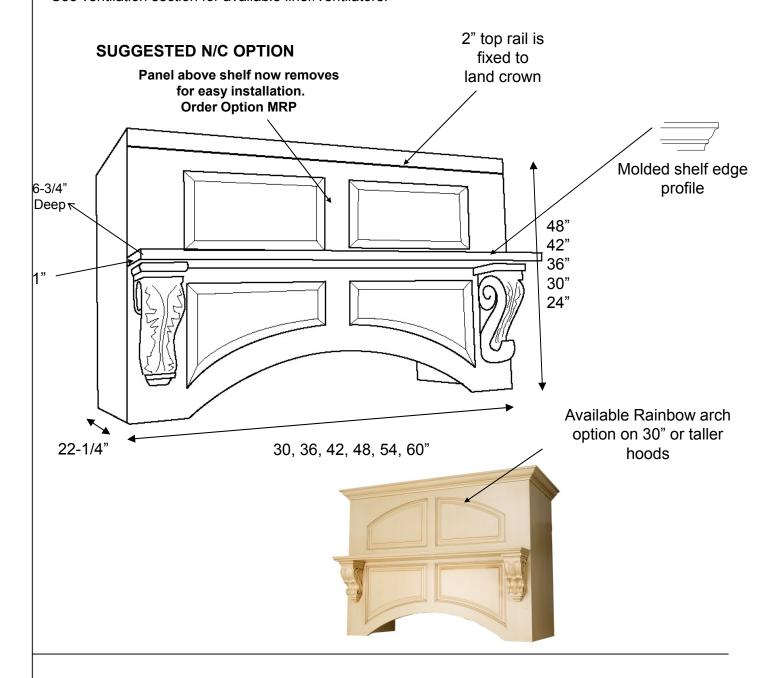
M-Series

Mantel Style Range Hood

The M-Series is constructed from solid wood and veneer core plywood. It is available in standard sizes to fit up to a 60" cook top. Custom widths, heights and depths are available.

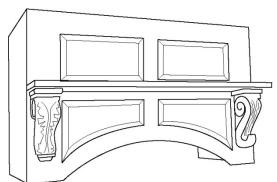
The panel above the shelf on the M-Series removes for easier installation. The removable panel is a **no cost option**. The case will be the stated dimension and the front panel will overhang the sides 1/16" on the left and right, i.e. the sides of a 36" M will be 36" the face panel will be 36-1/8". Order option MRP.

See ventilation section for available liner/ventilators.



M-Series Range Hoods

Standard heights of 24, 30, 36, 42 and 48" (custom heights available)



M with shelf and corbels specify style - next page

Standard shelf has a routed profile detail

M- Four Panel Front w/o Shelf**

M 30 M 36 M 42 M 48 M 54 M 60



Sorrento Hood Supports are available for this hood

M- Two Panel Front w/o shelf**

MDP 30
MDP 36
MDP 42
MDP 48
MDP 54
MDP 60

**Removable panel option is not available on this style

STANISCI M-Series Range Hoods DESIGN

Standard heights of 24, 30, 36, 42 and 48" (custom heights available)

M- w/ Shelf and Acanthus Corbels

MAC 30 MAC 36 MAC 42 **MAC 48** MAC 54 MAC 60



M- w/ Shelf and Plain Provincial Corbels

MPPC 30 MPPC 36 MPPC 42 MPPC 48 MPPC 54 MPPC 60



M- w/ Shelf and Traditional Corbels

MTT 30 MTT 36 MTT 42 MTT 48 MTT 54 MTT 60



M- w/ Shelf and Provincial Corbels

MPSW	30
MPSW	36
MPSW	42
MPSW	48
MPSW	54
MPSW	60



M- w/ Shelf and Arts and Crafts Corbels

MART 30 MART 36 MART 42 MART 48 MART 54 MART 60





This page left intentionally blank

Q-Series

Valance / Mantel Style Range Hood

The Q-Series is constructed from solid wood and veneer core plywood. It is available in standard sizes to fit up to a 60" cook top. Custom widths, heights and depths are available.

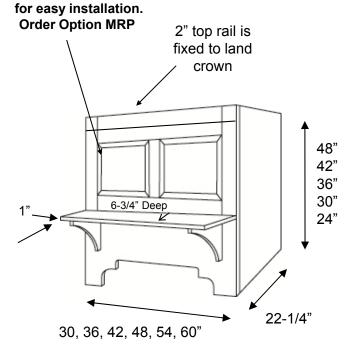
SPECIAL FEATURE! The panel above the shelf on the Q-Series removes for easier installation. The removable panel is a **no cost option**. The case will be the stated dimension and the front panel will overhang the sides 1/16" on the left and right, i.e. the sides of a 36" Q will be 36" the face panel will be 36-1/8". Order option MRP.

See ventilation section for available liner/ventilators.



Q-Series Hood with Bracket Corbels and Full Length Shelf 36 x 30. Crown molding not included

1/8" radius on shelf edges



Q-Series Range Hoods

Standard heights of 24, 30, 36, 42 and 48" (custom sizes available)

Q- w/ Shelf and Acanthus Corbels

QAC 30 QAC 36 QAC 42 QAC 48 QAC 54 QAC 60



Q- w/ Shelf and Traditional Corbels

QTT 30 QTT 36 QTT 42 QTT 48 QTT 54 QTT 60



Q- w/ Shelf and Arts and Crafts Corbels

QART 30 QART 36 QART 42 QART 48 QART 54 QART 60



Q-w/Shelf and Provincial Corbels

QPRS 30 QPRS 36 QPRS 42 QPRS 48 QPRS 54 QPRS 60



Q- w/ Shelf and Plain Provincial Corbels

QPPC 30 QPPC 36 QPPC 42 QPPC 48 QPPC 54 QPPC 60



Q- w/ Simple Brackets

QBKT 30 QBKT 36 QBKT 42 QBKT 48 QBKT 54 QBKT 60





Sorrento Hood Supports are available for this hood.

R-Series

Mantel Style Range Hood



The R-Series is available in standard sizes to fit up to a 60" cook top. Custom widths, heights and depths are available. It is constructed from solid wood and veneer core plywood. The top panel on the R-Series removes for easier installation.

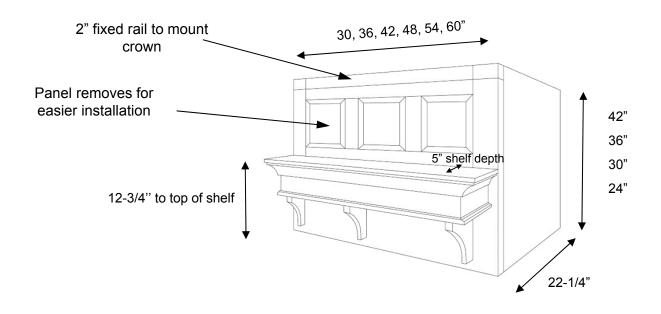
Brackets below the shelf can be deleted.

New Option no charge molding package 2 is now available for a simpler, cleaner look. See page 5 for details.

R-Series with Raised Panel Top – RRP is shown

Crown molding is not included

Please note: 30" and 36" wide units have 2 panels verses the three shown



R-Series Range Hoods

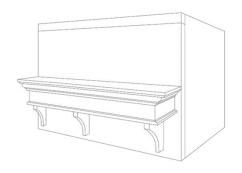
Standard heights of 24, 30, 36 and 42" (custom heights available)

RRP - R Raised Panel

RRP30*
RRP36*
RRP42
RRP48
RRP54
RRP60

RFP - R Flat Panel

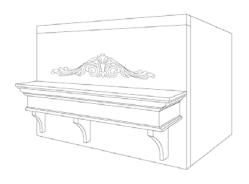
RFP30 RFP36 RFP42 RFP48 RFP54 RFP60



*RRP30 and RRP36 will have a two panel top, all others will have three

RFPA - R Flat Panel with Acanthus onlay

RFPA30 RFPA36 RFPA42 RFPA48 RFPA54 RFPA60





Sorrento Hood Supports are available for this hood.

S-Series

Mantel Style Range Hood

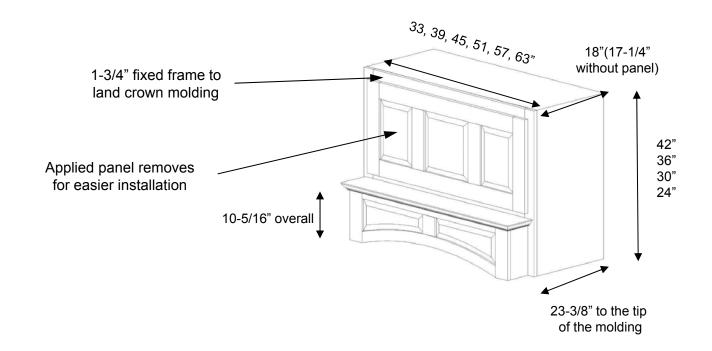


S-Series with standard base, pierced grape molding and molding package 1 shown- Top panel is an applied panel

The S-Series is available in standard sizes to fit up to a 60" cook top. Custom widths, heights and depths are available. It is constructed from solid wood and veneer core plywood. The panel above the shelf on the S-Series removes for easier installation. There is a fixed 1-3/4" rail across the top of the hood to mount crown molding to.

New Option no charge molding package 2 is now available for a simple, cleaner look. See page 5 for details.

Order the liner 3" smaller than the hood for proper fit, i.e. 39" hoods get 36" liners. See the ventilator section for more information.



S-Series Range Hoods

Standard heights of 24, 30, 36 and 42" (custom sizes available)

(Top panel is an applied panel)

S- Standard Hood

S 33 S 39 S 45 S 51 S 57 S 63

S- Applied Grape Base Carving

_

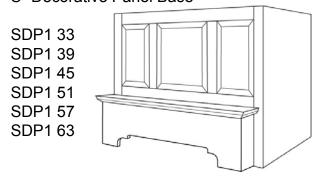
S- Raised Panel Square Base

S- Raised Panel Arched Base

SRA 33
SRA 39 SRA 45
SRA 51
SRA 57
SRA 63



S- Decorative Panel Base





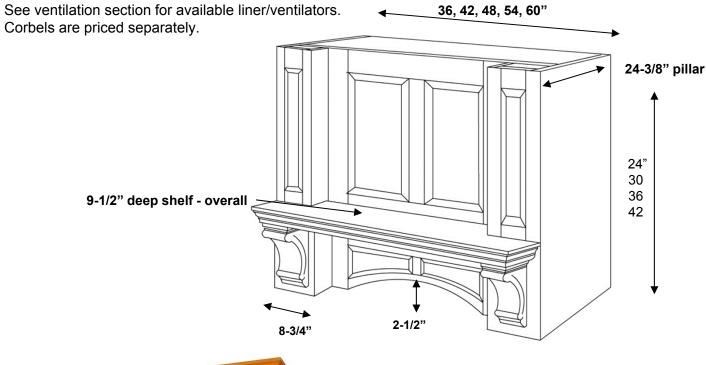
Sorrento Hood Supports are available for this hood.

X-Series

Hearth Style Range Hood

The X-Series gives the look of a big mantel hood with columns but can accommodate a liner the full width of the hood. This hood can be made as small as 36" wide and fits a Stanisci 36" liner (34-3/8") The X-Series is constructed from solid wood and veneer core plywood.

No charge molding package 2 is available for a simpler, cleaner look. See page 5 for details.





XRA-Series with Provincial corbels with molding package 1 shown in Knotty Alder

Crown molding not included

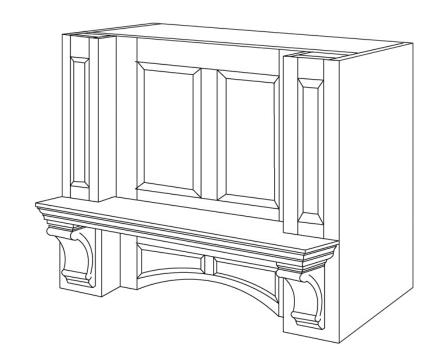
X-Series

Standard heights of 24, 30, 36 and 42" (custom heights available)

X- Standard Valance

XRA 3624 XRA 3630 XRA 3636 XRA 3642 XRA 4224 XRA 4230 XRA 4236 XRA 4242 XRA 4824 XRA 4830 XRA 4836 XRA 4842 XRA 5424 XRA 5430 XRA 5436 XRA 5442 XRA 6024

XRA 6030 XRA 6036 XRA 6042

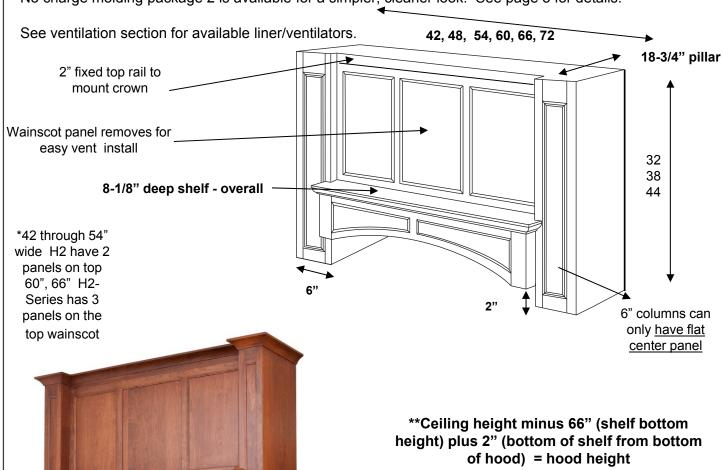


H2-Series

Hearth Style Range Hood

The H2-Series is similar to the H series but the columns are slimmed down to 6" wide to take up less wall space and foregoes the area for the corbel to allow other creative treatments including our new Sorrento Hood Supports. Because of the narrow columns only flat panels can be used in the columns of this hood. Custom widths, heights and depths are available. 9" wide columns are also available. The H2-Series is constructed from solid wood and veneer core plywood.

No charge molding package 2 is available for a simpler, cleaner look. See page 5 for details.



H2-Series with arched valance, Sorrento Hood Supports & baseplates (see page 12), Provincial corbels with molding package 2

Crown molding not included

H2-Series

Standard heights of 26, 32, 38 and 44" (custom heights available)

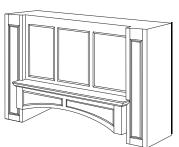
H- Standard Valance

H2 4232* H2 4238* H2 4244* H2 4832* H2 4838* H2 4844* H2 5432* H2 5438* H2 5444* H2 6032 H2 6038 H2 7232 H2 6044 H2 7238 H2 7244 H2 6632 H2 6638

H- Arched Valance

H2RA 4232* H2RA 4238* H2RA 4244*	
H2RA 4832* H2RA 4838* H2RA 4844*	
H2RA 5432* H2RA 5438* H2RA 5444*	
H2RA 6032 H2RA 6038 H2RA 6044	} } }
H2RA 6632 H2RA 6638	

H2RA 6644



H2RA 7232 H2RA 7238 H2RA 7244

H- Decorative Panel Base

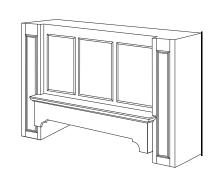
H2 6644

H2DP1 4232*
H2DP1 4238*
H2DP1 4244*

H2DP1 4832*
H2DP1 4838*
H2DP1 4844*

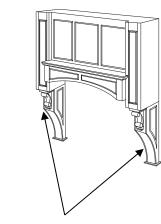
H2DP1 5432*
H2DP1 5438*
H2DP1 5444*

H2DP1 6032
H2DP1 6038
H2DP1 6044



H2DP1 7232

H2DP1 7238 H2DP1 7244



See next page for optional Sorrento Hood Supports

*Top center panel is two panels rather than three, due to width of hood H2-Series hood are designed to accept the 6" Sorrento Hood Supports

H2DP1 6632 H2DP1 6638

H2DP1 6644

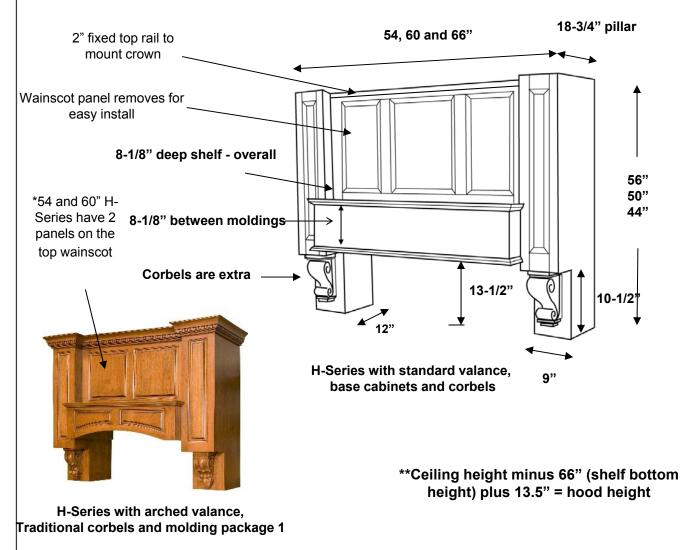
H-Series

Hearth Style Range Hood

The H-Series mimics the hearth look of the W-Series and O-Series, but does not require the additional space needed when the pillar goes to the counter. Custom widths, heights and depths are available. The H-Series is constructed from solid wood and veneer core plywood.

New Option no charge molding package 2 is now available for a simpler, cleaner look. See page 5 for details.

See ventilation section for available liner/ventilators.



Crown molding not included

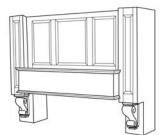
H- Series Range Hoods

Standard heights of 44, 50 and 56" (custom heights available)

H- Standard Valance

H 5444* H 6044* H 6644 H 5450* H 6050* H 5456* H 6056*

H 6656

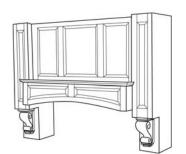


H- Arched Valance

HRA 5444* HRA 6044* HRA 6644

HRA 5450* HRA 6050* HRA 6650

HRA 5456* HRA 6056* HRA 6656



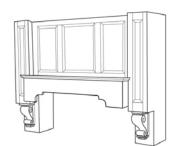
H- Decorative Panel Base

HDP1 5444* HDP1 6044* HDP1 6644 HDP1 5450*

HDP1 5456* HDP1 6056*

HDP1 6050* HDP1 6650

HDP1 6656



*Top center panel is two panels rather than three, due to width of hood H-Series hood are designed to accept the following corbel sizes COR-AC2, COR-TT2, CBL-PRW3, CBL-ART3, CBL-PPC3, CBL-ARF3

L-Series

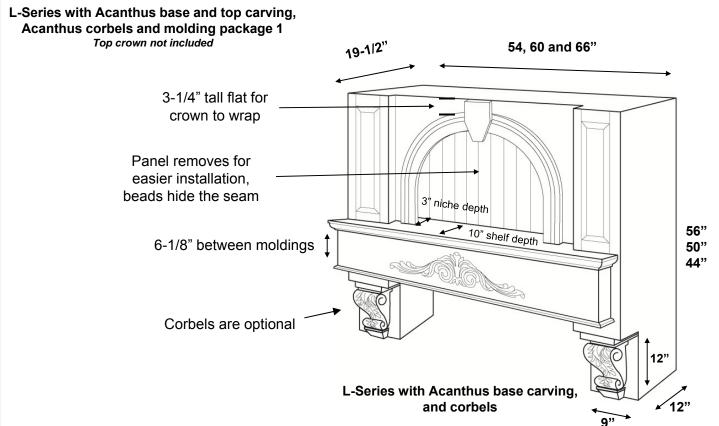
Hearth Style Range Hood



The L-Series is an elegant hearth style hood with a generous display niche. The large crown wrapped mantel shelf makes a statement in any kitchen. The bead board panel on the L-Series removes to give access for ventilation installation. The L-Series is constructed from solid wood and veneer core plywood. Custom widths, heights and depths are available.

Recess in the display niche is sized to fit 3" puck lights.

See ventilation section for available liner/ventilators.



Ceiling height minus 66" (shelf bottom height) plus 14" = hood height

L- Series Range Hoods

Standard heights of 44, 50 and 56" (custom heights available)

L- Standard

L 5444

L 6044

L 6644

L 5450

L 6050

L 6650

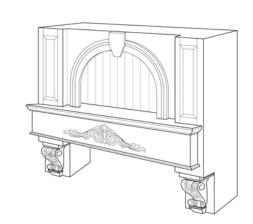
L 5456

L 6056

L 6656

L-Applied Acanthus Base Carving

LAB 5444 LAB 6044 LAB 5450 LAB 6050 LAB 6650 LAB 6056 LAB 6056 LAB 6656



L-Applied Acanthus Base and Top Carving

LABT 5444
LABT 6044
LABT 5450
LABT 6050
LABT 6650

LABT 5456
LABT 6056
LABT 6656

Corbels are priced separately

L-Series hood are designed to accept the following corbel sizes COR-AC2, COR-TT2, CBL-PRW3, CBL-ART3, CBL-PPC3, CBL-ARF3

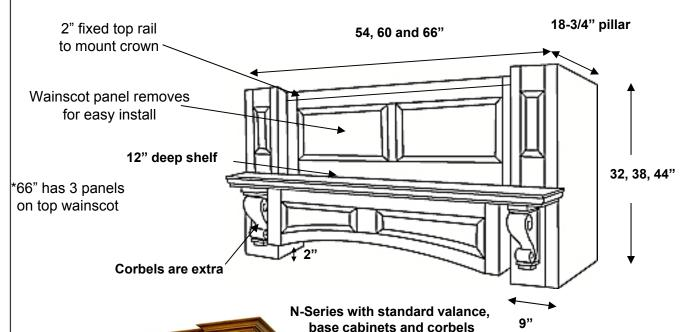
N-Series

Hearth Style Range Hood

The N-Series is a hearth style that does not go to the countertop. The substantial mantel shelf gives it great presence in the kitchen. Custom widths, heights and depths are available. The N-Series is constructed from solid wood and veneer core plywood.

Option no charge molding package 2 is now available for a simpler, cleaner look. See page 5 for details.

See ventilation section for available liner/ventilators.



N-Series with arched valance,
Acanthus corbels and molding package 1

Crown molding not included

** Ceiling height minus 66" (shelf bottom height) + 2" (column below base) = hood height

N- Series Range Hoods

Standard heights of 30, 36, 42 (custom heights available)

N- Raised Arched

NRA 5432* NRA 6032*

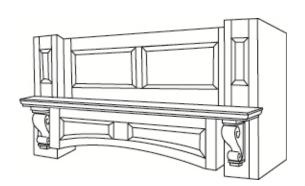
NRA 6632

NRA 5438* NRA 6038*

NRA 6638

NRA 5444* NRA 6044*

NRA 6644



N- Decorative Panel 1 Base

NDP1 5432* NDP1 6032*

NDP1 6632

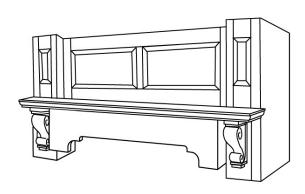
NDP1 5438* NDP1 6038*

NDP1 6638

NDP1 5444*

NDP1 6044*

NDP1 6644



*Top center panel is two panels rather than three, due to width of hood N-Series hood are designed to accept the following corbel sizes:

COR-AC2, COR-TT2, CBL-PRW3, CBL-ART3, CBL-PPC3, CBL-ARF3



Sorrento Hood Supports are available for this hood.

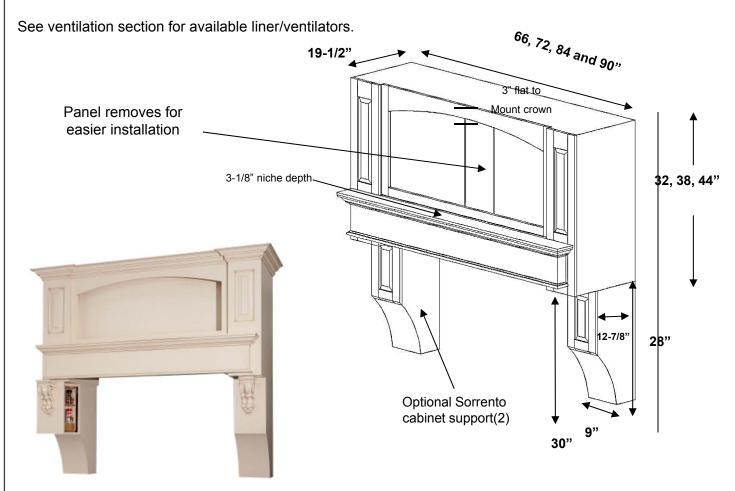
U-Series

Mantel Style Range Hood

The U-Series is rich with detail. Its' display niche and large crown molding wrapped mantel shelf make a statement in any kitchen. Custom widths, heights and depths are available. The U-Series is constructed from solid wood and veneer core plywood.

*Please note, because the U-Series comes down to the counter, local code requires a certain distance between the pillar and the cooking surface, please check local code. In most areas, tiling the inside of the pillar eliminates this requirement. Recess in the display niche fits 3" puck lights.

At no charge molding package 2 is available for a simple, cleaner look. See page 5 for details.



U-Series with standard valance, molding package 1 and Optional Sorrento hood supports with Traditional corbels

Top crown molding not included

Height is calculated by taking ceiling height – 66 (counter height plus desired hood height off cooking surface) plus 2 column projection below base height.

STANISCI U- Series Range Hoods DESIGN

U- Standard

Standard heights of 32, 38 and 44" (custom sizes available)

U 6632 U 6638

U 6644

U 7232 U 7238

U 7244

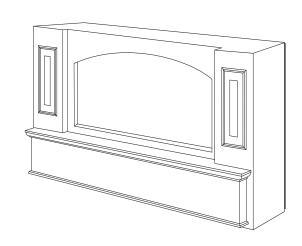
U 8432 U 8438

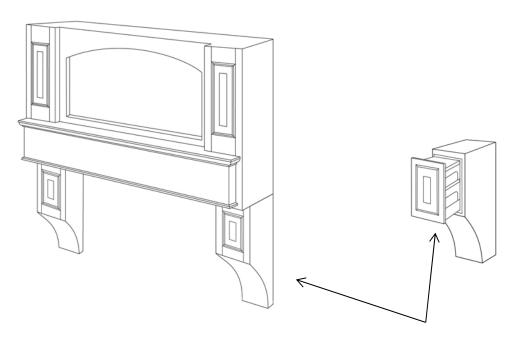
U 8444

U 9032

U 9038

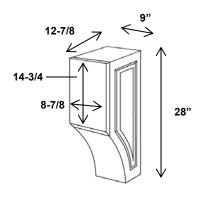
U 9044



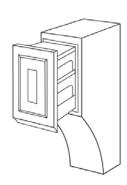


U-Series also available with Sorrento hood supports. See next page for more information

STANISCI Sorrento Cabinet Supports DESIGN



Comes **STANDARD** with Spice Rack - n/c



1. Side Choice:



Slab both sides - n/c



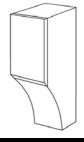
Panel both sides - not recommended if mounted against cabinets



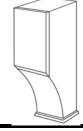
Hybrid Slab on outside and panel on inside

2. Base Plate:

28" tall - no base plate - n/c

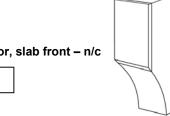


29" tall plus 1" base plate

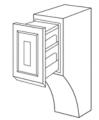


3. Front:

No front door, slab front - n/c



Front door



This page left blank on purpose

W-Series

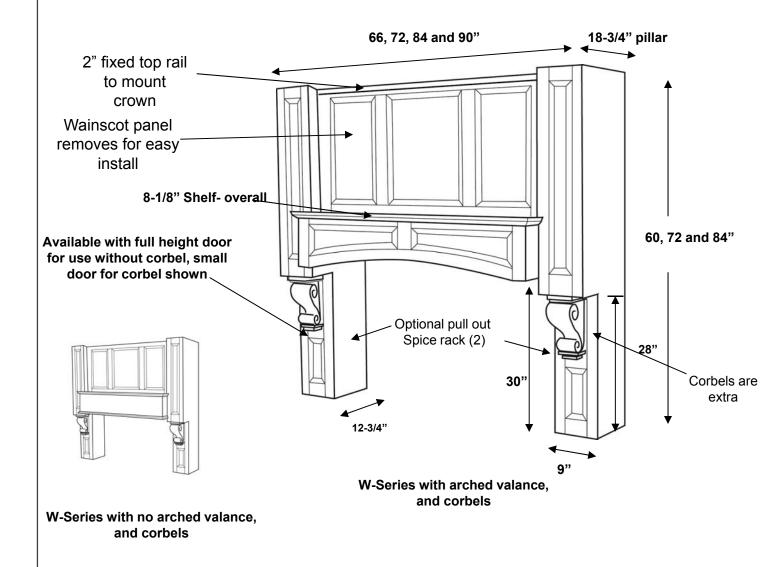
Mantel Style Range Hood

The W-Series is at home in the most elegant of kitchens mimicking the cooking hearths of times past. The W-Series is constructed from solid wood and veneer core plywood.

*Please note because the W-Series comes down to the counter, you must verify that there is sufficient distance between the column and the range to meet local code. In most areas, tiling the inside of the column eliminates this requirement. Custom widths, heights and depths are available.

New Option no charge molding package 2 is now available for a simple, cleaner look. See page 5 for details.

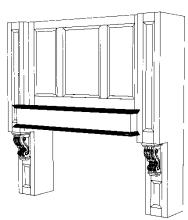
See ventilation section for available liner/ventilators.



W- Series Range Hoods

W- Solid Valance

W 6660 W 7260 W 8460 W 9060 W 6672 W 7272 W 8472 W 9072 W 6684 W 7284 W 8484 W 9084

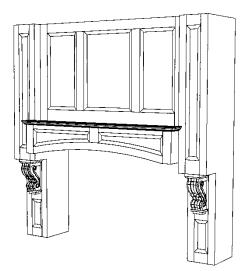


W- Arched Valance

WRA 6660 WRA 7260 WRA 8460 WRA 9060

WRA 6672 WRA 7272 WRA 8472 WRA 9072

WRA 6684 WRA 7284 WRA 8484 WRA 9084

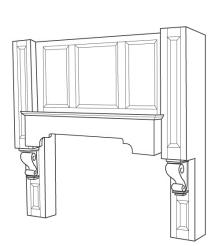


W- Decorative Base Panel

WDP1 7260 WDP1 8460 WDP1 9060 WDP1 6672 WDP1 7272 WDP1 8472 WDP1 9072 WDP1 6684 WDP1 7284 WDP1 8484

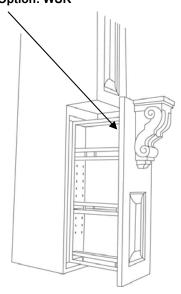
WDP1 9084

WDP1 6660



Spice racks within lower cabinet. Corbel and door pull out to access spice rack. Spice rack is maple with three adjustable shelves and one fixed shelf

Order Option: WSR



W-Series hood are designed to accept the following corbel sizes COR-AC2, COR-TT2, CBL-PRW3, CBL-ART3, CBL-PPC3, CBL-ARF3

O-Series

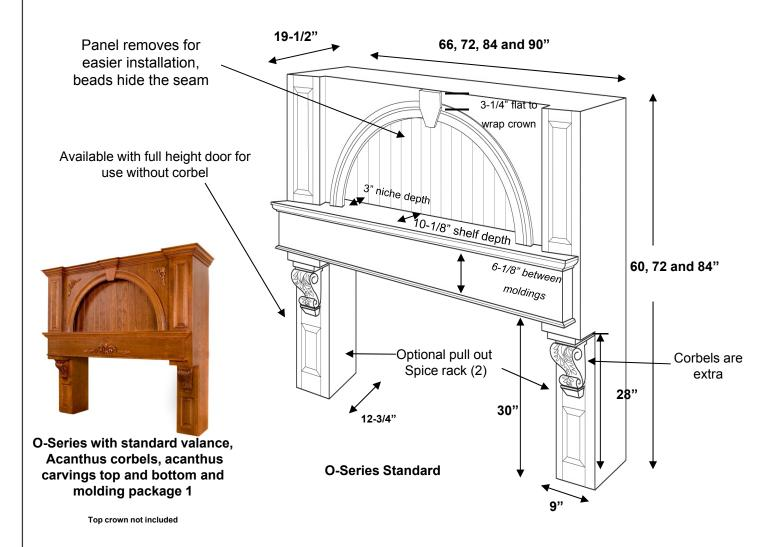
Mantel Style Range Hood

The O-Series is rich with detail. Its' display niche and large crown molding wrapped mantel shelf make a statement in any kitchen. The bead board panel on the O-Series removes to give access for easier installation. Custom widths, heights and depths are available. The O-Series is constructed from solid wood and veneer core plywood.

*Please note, because the O-Series comes down to the counter, local code requires a certain distance between the pillar and the cooking surface, please check local code. In most areas, tiling the inside of the pillar eliminates this requirement. Recess in the display niche fits 3" puck lights.

New Option no charge molding package 2 is now available for a simple, cleaner look. See page 5 for details.

See ventilation section for available liner/ventilators.



O- Series Range Hoods

Standard heights of 60, 72 and 84" (custom sizes available)

O- Standard

O 6660 O 7260 O 8460

O 9060

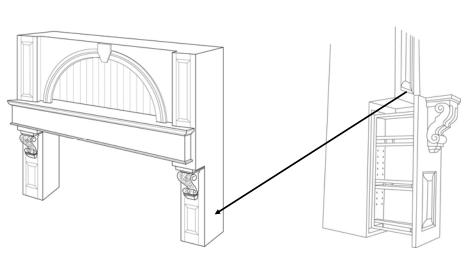
O 6672 O 7272 O 8472

O 9072

O 6684 O 7284

O 8484

O 9084



Spice racks
within
lower columns.
Corbel and door
pull out to
access spice
rack. Spice rack
is maple with
three adjustable
shelves and one
fixed shelf

Order Option: WSR

O- Applied Acanthus Base Carving

OAB 6660 OAB 7260

OAB 7260 OAB 8460

OAB 9060

0, 12 000

OAB 6672

OAB 7272 OAB 8472

OAB 9072

OAB 6684

OAB 7284

OAB 8484

OAB 9084



O- Applied Acanthus Base and Top Carving

OABT 6660

OABT 7260 OABT 8460

OABT 9060

OABT 6672

OABT 7272

OABT 8472 OABT 9072

OABT 6684

OABT 7284

OABT 8484

OABT 9084



O-Series hood are designed to accept the following corbel sizes

COR-AC2, COR-TT2, CBL-PRW3, CBL-ART3, CBL-PPC3, CBL-ARF3

STANISCI Sorrento Hood Support

Cabinet Accessory

Sorrento hood supports are a totally new product. Specifically designed to be placed under wood range hoods they offer a distinctive visual statement and additional storage.

Different widths and styles are available with standard built in spice racks.









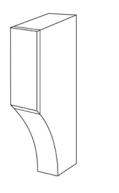
Showroom by Builder Preferred Cabinetry, Inc.- KS

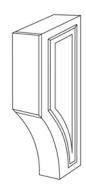


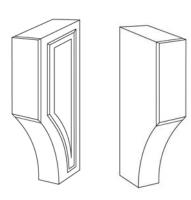




STANISCI Sorrento Hood Supports DESIGN







Slab sides

Door Panel sides

Hybrid slab one side door panel the other, sold in mirror pairs

Most hoods look good with a 6" hood support, these designs include

G, T, E, D, B, M, Q, H2, N

Other hoods can accommodate the wider 9" hood supports and look proportional. These hood designs include the H2, N and U.

Custom hoods can also include hood supports.

There are three options to be selected when specifying a hood support

- 1.) Side type:
- A.) Solid flat slab on both sides
- B.) Door panels on both sides.
- C.) Hybrid slab on one side door panel on the other we call this a hybrid design, they are sold in mirror pairs.
- 2.) Door Front: 9" wide Hood Supports can accommodate either a door on the face or a slab panel, 6" must have a slab panel or a door with a flat center panel.
- 3.) Bottom Plate: All supports with or without bottom plate will be 28" or 30" tall

Please note that fillers with be added to the hood for the supports to sit under and the liner specified will be reduced by the width of the supports. The hood must be wider then the cooking surface under it and many building codes require spacing between the cooking surface and flammable objects. Please follow local codes.



Slab flat panel



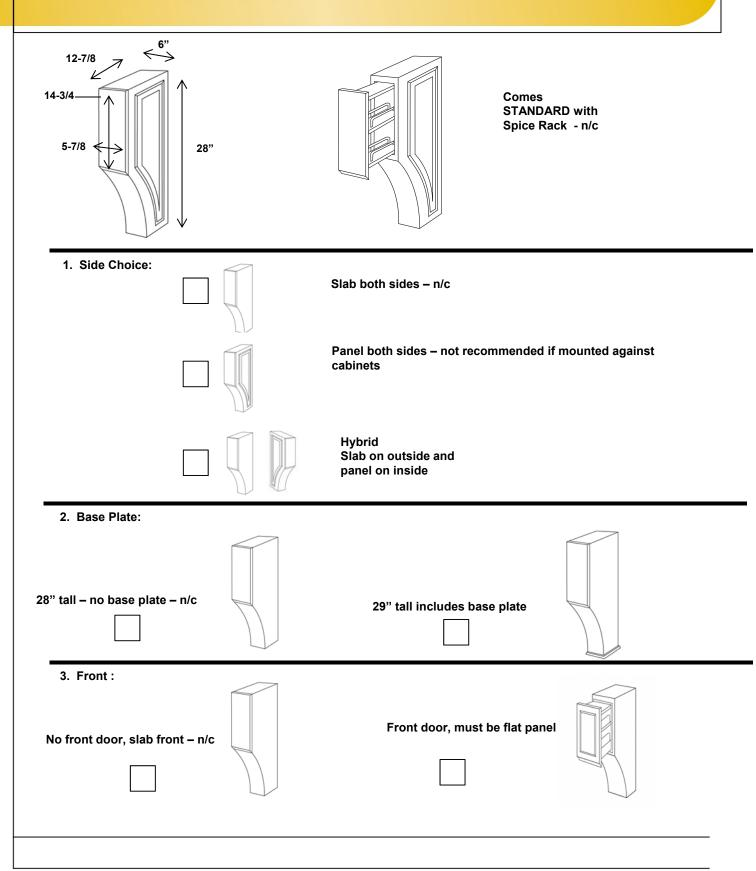
Door panel



Bottom Plate

Spice Rack is standard

STANISCI Sorrento Cabinet Supports DESIGN





This page left intentionally blank

Custom Hoods

Made to Order

Stanisci Design will make modifications to our hoods or build your custom designs. We will engineer your design to fit our ventilation units and provide a complete functioning custom wood range hood canopy. Please contact us for more information. A quick or detailed drawing or a photo from houzz will help us understand the look you are going for.

Visit us on houzz and facebook to see many more....











STANISCI Custom Quoting Procedure:

UICK & SIMPLE

- 1. Communicate what the hood or valance you are looking for looks like. This does not need to be to scale or have all the detail. We have found pictures or drawings are usually the easiest and quickest method to communicate the essence of the design you are looking for. Common things sent to us are.
 - a) **Pictures**
 - b) Hand drawn rough sketches
 - c) Catalog pages of current designs with the modifications identified.
- 2. Identify the wood species, width and height of the hood or valance.
- 3. Stanisci Design will provide you a quote for your project. 98% of all custom quotes are completed within one business day. During this part of the quoting process, Stanisci Design will make recommendations on any changes which would reduce cost or otherwise improve the project. If you are having us modify a hood with a competitors ventilation, unless otherwise requested, we will also provide a quote with a comparable ventilation from Stanisci Design. This will allow you to compare units.
- 4. At time of order, Stanisci Design will provide a CAD drawing if necessary which will ensure we have adequately captured all your requirements.

Copyright Stanisci Design all rights reserved

PML SD Ventilators

Full Stainless Liner/Ventilators

Professional Mesh Liners

Technical Features:

- Dimmer controlled halogen lighting
- Variable speed fan control
- Large dishwasher safe perforated stainless steel mesh insert filters
- Internal and external blowers
- Seven blower combinations available
- Sizes to fit 30" through 60" decorative range hoods
- •22 gauge Stainless
- Made exclusively for Stanisci Design by Modernaire Ventilation



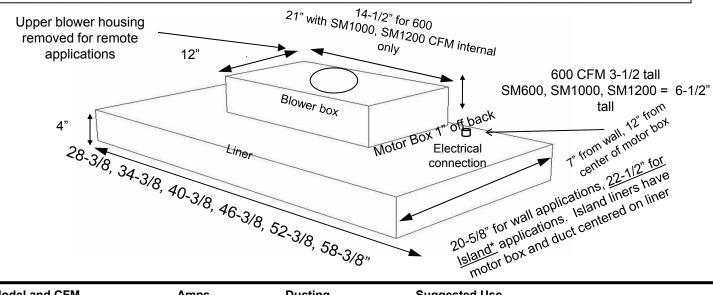
Stanisci Design liners are <u>IN STOCK</u> for immediate shipment. Ventilators designed to specifically fit Stanisci Design wood range hoods or custom hoods of your design.

Features your customers want:

- Dishwasher safe filters
- Easy cleaning
- •Dimmer controlled halogen lighting
- •European design
- Two year in home warranty
- Quiet, variable speed blower
- •**NEW** Reducer option allows for 600 CFM units to be reduced to 300 CFM

*Note: Mesh liners no longer have handles as shown in picture

Professional Mesh Liner



			•
Model and CFM	Amps	Ducting	Suggested Use
SM600(internalBlower) with 300 CFM Converter	5.0 110V	8"round	Standard range requiring less than 300 CFM & air makeup system not desired
PML600 (internal blower)	5.0, 110V	8" round	Standard range or small commercial range
PML1000SM (internal blower)	7.0, 110V	10" round	Commercial range up to 48" wide without grill
PML1200SM (internal blower)	7.0, 110V	10" round	Commercial range up to 48" wide without grill **not available for 30" liners
PML600R (external blower unit)	7.0, 110V	10" round	36" or smaller commercial range without grill
PML1200R (external blower unit)	7.0, 110V	10" round	Any commercial range without grill
PML1500R (external blower unit)	7.0, 110V	10" round	Any range with WOK and/ or Grill

 $28-3/8"\ through\ 40-3/8"\ has\ 2-50W\ halogen\ lights;\ 46-3/8"\ through\ 54-3/8"\ has\ 3-50W\ halogen\ lights;\ 58-3/8\ has\ 4-50W\ halogen\ lights.$

Vent Width / Model

Wood Hood Model and Size	28-3/8"	34-3/8"	40-3/8"	46-3/8"	52-3/8" 54	58-3/8"	
G, T,I**	NA	36◊	42	48	54	60	
H2	42	48	54	60	66	72	
E,D,B	NA	36	42	48	54	60	
W, O, U	NA	NA	NA	66	72	84, 90	
H, L,N	NA	54	60	66	72	84	
M,Q, R, X	30	36	42	48	54	60	
S, J, A	33	39	45	51	57	63	

(Jr)

♦ 1000 CFM internal blower will not fit in 36" island hood, ** Requires Island liner

^{*} Island applications add \$150 and an I to the nomenclature i.e. PML-600-36I

Professional Ventilators

Full Stainless Liner/Ventilator

Professional
Baffle Filter
Ventilators
Technical
Features

- Dimmer controlled halogen lighting
- Variable speed fan control
- Large dishwasher safe brushed stainless steel baffle filters
- Double wall construction
- Large capture area
- Internal and external blowers
- Seven blower combinations available
- Sizes to fit 30" through 60" decorative range hoods
- •22 gauge Stainless Steel.

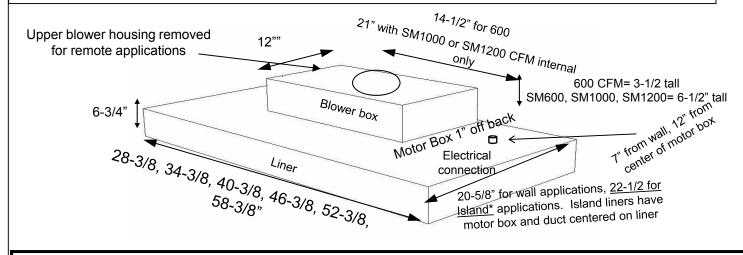


Stanisci Design liners are <u>IN STOCK</u> for immediate shipment. Ventilators are designed specifically to fit Stanisci Design wood range hoods or custom hoods of your design.

Features your customers want:

- Dishwasher safe filters
- Easy cleaning
- Dimmer controlled halogen lighting
- Commercial design
- Two year in home warranty
- · Quiet variable speed blower

Professional Baffle Liner



Model and CFM	Amps	Ducting	Suggested Use
SM600(internalBlower) with 300 CFM Converter	5.0 110V	8"round	Standard range requiring less than 300 CFM & air makeup system not desired
PSL600 (internal blower)	5.0	8" round	Standard range or small commercial range
PSL1000SM (internal blower)	7.0	10" round	Commercial range up to 48" wide without grill
PSL1200SM (internal blower)	7.0	10" round	Commercial range up to 48" wide without grill extra quiet
PSL600R (external blower unit)	7.0	10" round	36" or smaller commercial range without grill
PSL1200R (external blower unit)	7.0	10" round	Any commercial range without grill
PSL1500R (external blower unit)	7.0	10" round	Any range with WOK and/or Grill

28-3/8" through 40-3/8" has 2-50W halogen lights; 46-3/8" through 54-3/8" has 3-50W halogen lights; 58-3/8 has 4-50W halogen lights.

Vent Width / Model

Vent Width / Model								
Wood Hood Model and Size	28-3/8"	34-3/8"	40-3/8"	46-3/8"	52-3/8" 54	58-3/8"		
G†, T†, I†**	NA	36◊	42	48	54	60		
H2 †	NA	36 ◊	42	48	54	60		
E † ,D,B,	NA	36	42	48	54	60		
W † , O, U	NA	NA	NA	66	72	84, 90		
H † , L,N	NA	54	60	66	72	84		
M, Q, R, X	30	36	42	48	54	60		
S†, J†, A†	33	39	45	51	57	63		

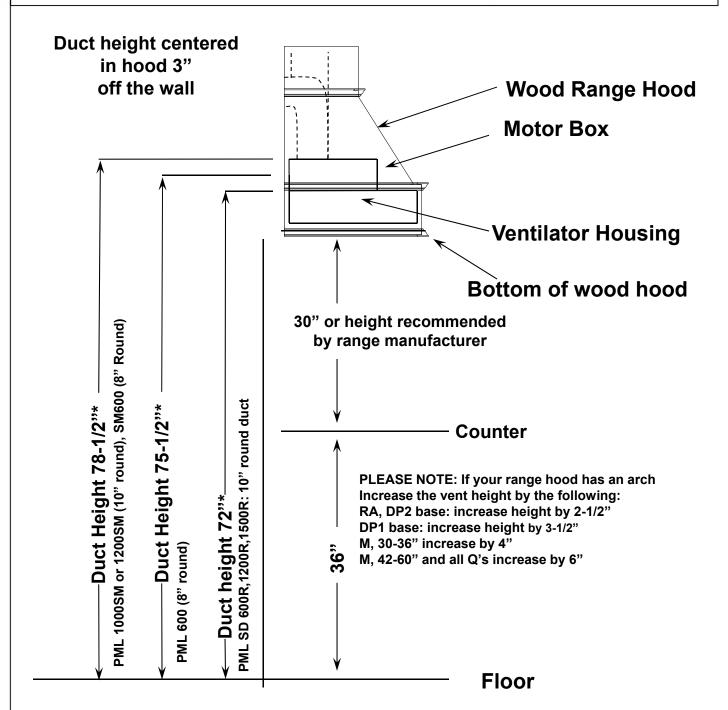


† If ordering arched bases on the G,T,I,E,W,H,H2,S,J or A the base height must be increased by 2", this is done at no charge, ** Order Island \$\display\$ 1000 CFM internal blower will not fit in 36" island hood

^{*} Island applications add \$150 and an I to the nomenclature i.e. PML-600-36I

Ductwork Installation

PML SD Ventilators



*Diagram depicts Professional Mesh Liner, increase installed duct heights on the Professional Baffle Liner by 2-3/4"

Please note some cooktops require the range hood to be mounted higher than 30", see manufacturers specifications

2016



This page left intentionally blank

Value Liner

Cost effective Liner/Ventilators

Value Liners

Technical Features:

- Dual 40 watt lights
- Multi-speed control
- Dishwasher safe filter
- 390 CFM blower
- 30" and 36" sizes available
- 6" round duct with built in backdraft damper
- Silver metallic powder coat finish

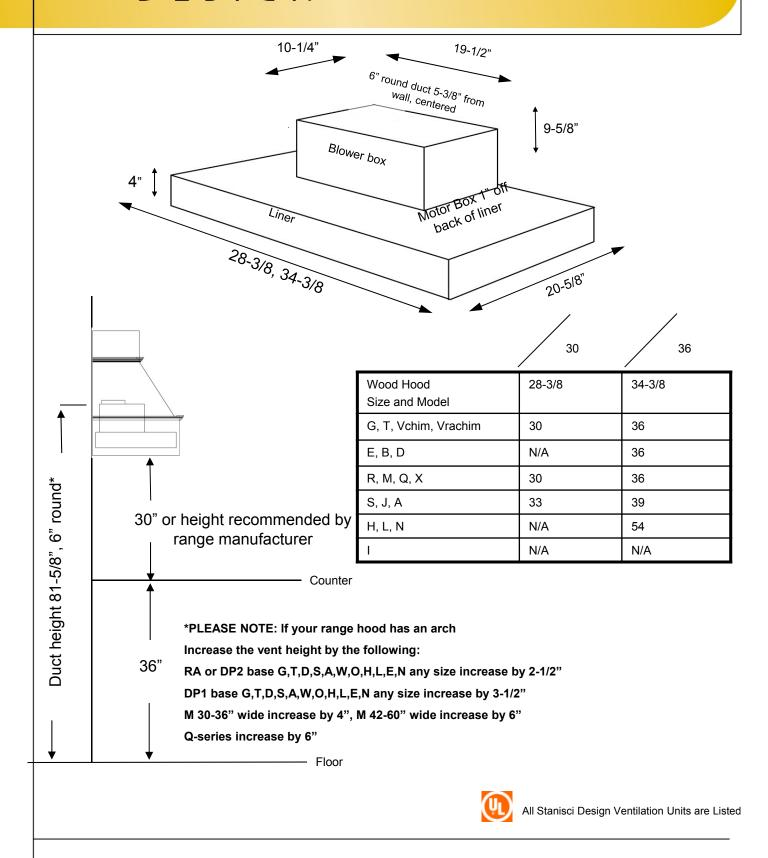


Value liners are <u>IN STOCK</u> for immediate shipment. Liners are designed to specifically fit Stanisci Design wood range hoods or custom hoods of your design.

Features your customers want:

- Dishwasher safe filter
- Easy cleaning
- Silver Metallic finish
- Stainless look
- Two year in home warranty
- Quiet, multi speed blower

STANISCI Stanisci Design Value Liner D E 5 I G N



2016



Ventilation

Specification Guidelines

Ventilation fundamentals:

Length and width

No range hood on the market is completely effective unless it covers the heat source completely. Wall mounted hoods should extend at least to the front of the cooktop and on a standard cooktop, cover the entire cooktop from left to right. When using a residential commercial cooktop, the hood should overextend the cooktop a minimum of 3" on both the left and right side if possible.

<u>Height</u>

The bottom of the hood should be 30" from the cooking surface. It generally provides the most effective and attractive-looking installation. Some cooking appliance manufacturers require wood range hoods to be mounted higher. Please install according to the cooking appliance manufacturers recommendation.

In situations where ducting has several elbows or runs long distances, it is recommended to step up to the next larger blower size.

Internal vs. Remote/Inline

Internal blowers are mounted inside the wood hood. They push the air through the duct. External or inline blowers are mounted on the roof, outside wall or in the attic (inline). External blowers pull air through the duct and offer superior performance to internal blowers.

Note: Externally mounted blowers are always recommended over residential commercial ranges; they are far superior in performance to internal mounted motors.

System Noise

Noise is created in ventilation by air movement. Disrupting air flow with ducting turns increase noise. To minimize noise, run the ducting as straight as possible. The swirling of air within the blower unit also creates noise. Using a remote blower places that air movement noise out of the kitchen and thereby reduces overall noise at the cook top.

Back draft prevention:

Stanisci Design liners do not contain back draft dampers. If the cold or hot air has made its way to the range hood the kitchen will be effected. We recommend wall or roof caps with spring loaded dampers, see duct accessories for information. We also sell inline back draft dampers that can be used in place of or in addition to wall and roof caps with dampers.

Arched Valances

Windows / Archway / Design Accent Valances

DECORATIVE VALANCE STYLES

Stanisci Design is now offering 4 styles of arched valances. These valances will add a decorative element to windows, arch ways, over refrigerators or in other areas you wish to accent. These four styles are priced in three inch increments from 30" to 63" wide. Odd sizes will be met by narrowing or extending the side stiles, thus eliminating the need for custom charges. If you are between sizes, the valance will be priced by using the price on the next larger size. When sold with a hood, the valance will be packaged with the hood, additional packaging fees will apply.

When ordering, specify the entire width of the **valance only**. Pilaster width is not included in the width of the valance. For example a 48" wide AV-AS with raised panel side pilasters (8" each) would have a total width of 64".

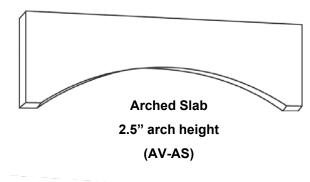
All valances come with a 3" side stile except for the AV-DP1. AV-DP1's which are less than 39" have a 3" side stile. AV-DP1's between 42-45" have a 4" side stile and over 45" have a 6" side stile.

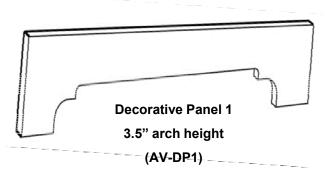
All valances will be sanded to 180 grit and ready to finish.

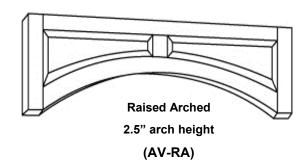
Standard Widths: 30, 33, 36, 39, 42, 45, 48, 51, 54, 57, 60, 63"

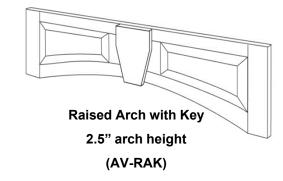
Standard Heights: 10 and 16"

(custom sizes available)









Arched Valances

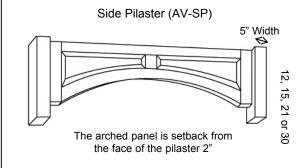
Window / Pass through Valances

DECORATIVE VALANCE

Add on options- All options shown with the AV-RA valance

Side Slab Panels AV-SSP

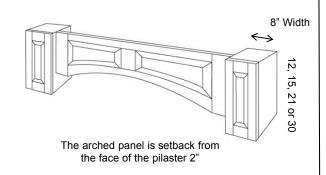
AV-SSP Option – Side Slab Panels. Valance and sides come knocked down as shown. Two sides and valance are sanded to 180 grit, ready to finish. Sides are edge banded on the bottom only. Parts are doweled and ready to be glued and clamped. Specify depth of 10, 12, 18 or 24".



AV-SP Option – Side Pilasters. Valance and side pilasters. The two pilasters and the valance are sanded to 180 grit ready to finish. Pilasters have a finished bottom. Panel attaches to pilaster with metal brackets and screws (included). Width will be 5" for each pilaster. Specify height of pilaster of 12, 15, 21 or 30".

Specify depth of 10, 12, 18 or 24".

Arched Valance Raised Panel Side Pilaster (AV-RPSP)



AV-RPSP Option – Raised Panel Side Pilasters. Pilasters and valance are sanded to 180 grit ready to finish. Pilasters have a finished bottom. Panel attaches to pilaster with metal brackets and screws (included). Width will be 8" per pilaster. Specify height of pilaster of 12, 15, 21 or 30".

Specify depth of 10, 12, 18 or 24".

AV-PT Option - A flat top panel is also available. It will be sized to the interior dimensions of the valance and sides in the same species as the valance. It will be 1/2" material.